

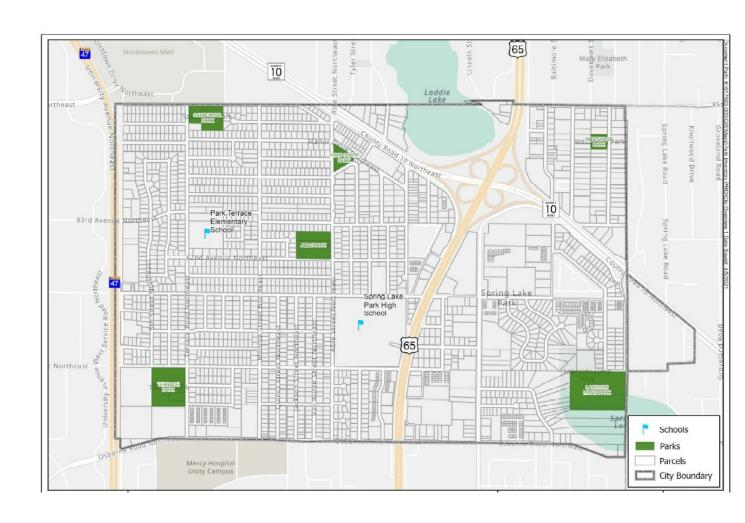
City of Spring Lake Park Park System Plan

October 11, 2021

City of Spring Lake Park Park System Plan

A strategic and comprehensive master plan providing an overall community vision for the parks and recreation for the City of Spring Lake Park for the next 10+ years.

It is meant to guide future investments for developments and improvements by establishing goals, policies, objectives, and overall priorities for the park system within Spring Lake Park.




Plan Goals and Vision

The following goals and initiatives were prepared as a guide for establishing both short and long term priorities for the parks system, to better meet the needs and desires of the community over the next 10+ years.

- 1. Strengthen Community Connections
- 2. Create Spaces to Gather, Interact and Recreate
- 3. Celebrate Parks as Neighborhood Activity Centers
- 4. Sustain Fiscal & Environmental Responsibility



Demographic Trends



Demographic Trends Affecting Recreation

Nationwide, populations are aging and in need of accessible facilities. In general, accessibility is a trend that relates not only to people with disabilities, but younger generations (think: stroller maneuvering), older generations (think: walking with a cane, poor eyesight). Also, to consider for an aging population is a growing interest in active living as well as providing appropriate recreational programming and opportunities for social gathering.

Another concern affecting recreation departments nationwide is barriers to access park programming. Many families today have two working parents and cannot attend during a typical workday with their children. Hosting programs during convenient times for families is important to consider as part of overall recreation offerings.

Demographic Review

TARGET MARKET SUMMARY

2 Census Tracts

Geography: Census Tract

KEY FACTS

6,465

Population

43.4


Median Age

2.4

Average Household Size \$66,916

Median Household Income





ANNUAL LIFESTYLE SPENDING

\$2,246

Travel

\$83

Theatre/Operas/Concerts

\$76

Movies/Museums/ Parks

\$56

Sports Events

\$5

Online Games

\$92

Audio



Parks and Rec

84.6%

V

V



Midlife Constants

417 households

15.4%

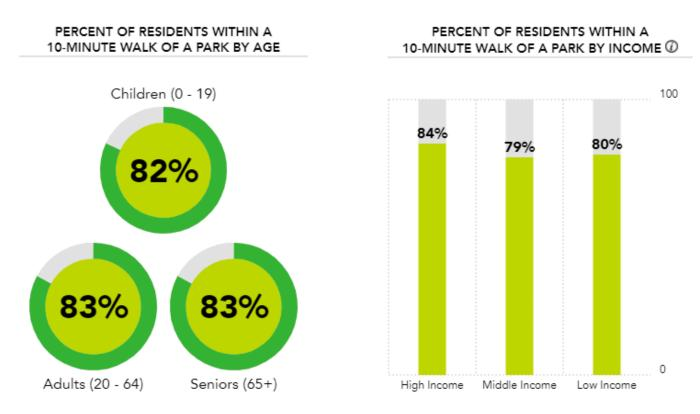
Demographic Review

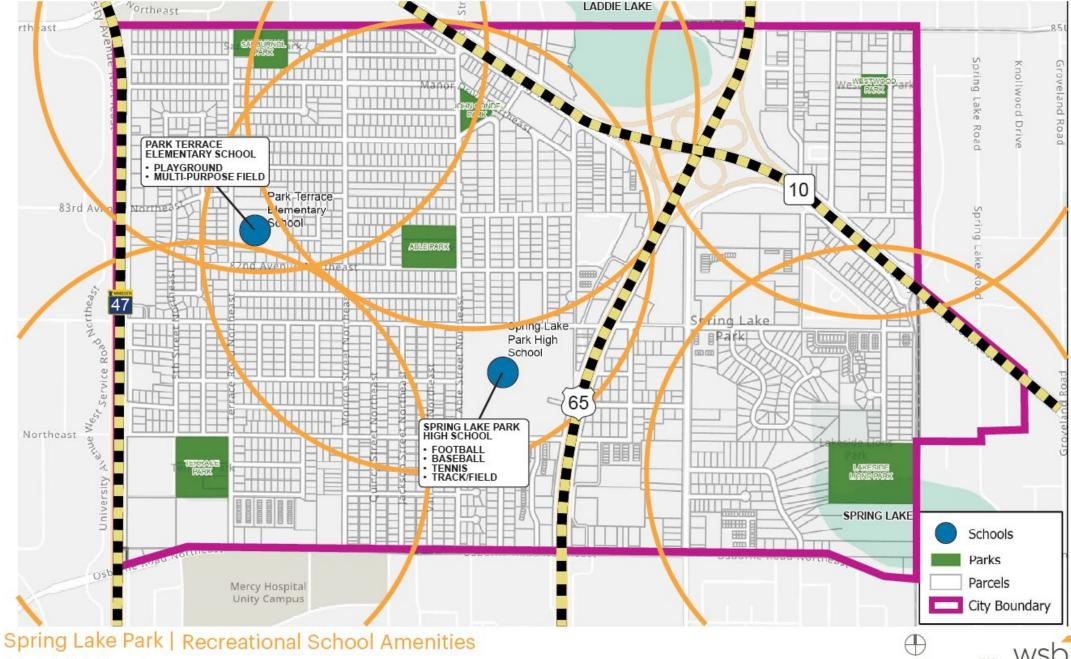
				2020-2025	2020-2025
Summary	Census 2010	2020	2025	Change	Annual Rate
Population	6,234	6,465	6,598	133	0.41%
Households	2,597	2,706	2,766	60	0.44%
Median Age	41.4	43.4	44.2	0.8	0.37%
Median Male Age	38.5	41.3	41.9	0.6	0.29%
Median Female Age	44.4	46.0	46.5	0.5	0.22%

Population by Race	Number	Percen
Total	6,234	100.09
Population Reporting One Race	6,003	96.39
White	5,205	83.59
Black	245	3.99
American Indian	55	0.99
Asian	312	5.0
Pacific Islander	1	0.0
Some Other Race	185	3.0
Population Reporting Two or More Races	231	3.7
Total Hispanic Population	372	6.0
Population by Sex		
Male	3,044	48.89
Female	3,190	51.2

Gap Analysis


One of the goals in national park planning standards, is to ensure that residents are within a 10 minute walking distance from a high-quality public park or open space (1/2 mile). Using ParkServe, an online mapping provided by the Trust for Public Land, it shows that 83% of residents within Spring Lake Park are within 10 minute walk of a park.





Scale in Feet

Engagement of the Public



Engagement Survey

- 18 Question Survey, sent out to residents with water bill
- Posted to Social Pinpoint website
- Received 298 Survey Responses



The Parks and Recreation Department of Spring Lake Park is looking to create the City's first Parks Master Plan, which will guide and prioritize park improvements in the coming years.

Spring Lake Park
History, Community, Home.

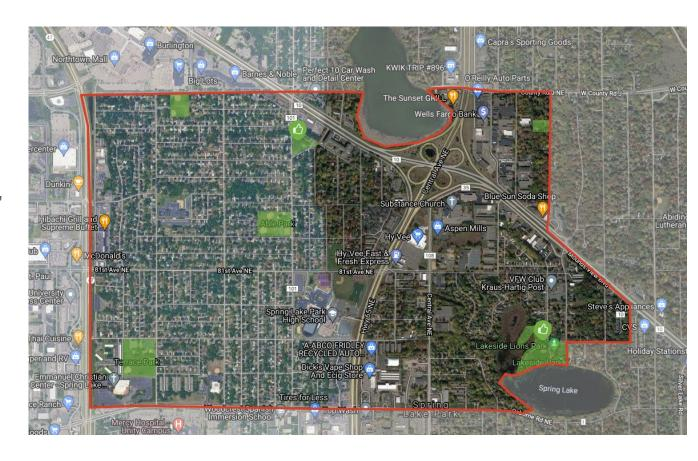
Your voice matters and we need your input! Please participate in the user survey
below and provide additional comments you may have regarding the park and
recreation facilities in your City.

Your input will help shape the future of your park system. Please return this survey with your water bill payment or deposit in the night deposit box in the City Hall Vestibule. Please return by April 30, 2021, or fill out the online survey link found at www.siprec.org

O Ballfield (Softball, baseball) O Community Gardens O Turf athletic field (soccer, football) O Fishing O Picnic Shelter O Ice Skating / Hockey				
O 12-18			sehold:	
O 19-29 O 65+ Do you currently use parks for recreation? O Yes O No What parks have you been to (anywhere) that you really enjoyed? Which park in Spring Lake Park do you visit/use most often? O Able Park O Lakeside Lions Park O Triangle Memorial Park O Terrace Park O Sanburnol Park O Westwood Park Which park recreational amenities do you and your household most often use or s (select all that apply) O Trails O Basketball Court O Open lawn O Sand Volleyball O Playground O Lawn Games in greensp O Ballfield (Softball, baseball) O Community Gardens O Picnic Shelter O Ice Skating / Hockey	C	Under 12	0	30-49
Do you currently use parks for recreation? Yes No What parks have you been to (anywhere) that you really enjoyed? Which park in Spring Lake Park do you visit/use most often? Able Park Triangle Memorial Park Sanburnol Park Which park recreational amenities do you and your household most often use or s (select all that apply) Trails Open lawn Playground Playground Ballfield (Softball, baseball) Turf athletic field (soccer, football) Picnic Shelter Ono No No No No No No No No No	Č	12-18	Õ	50-64
What parks have you been to (anywhere) that you really enjoyed? What activities or features do they have that you really enjoy? Which park in Spring Lake Park do you visit/use most often? Able Park Triangle Memorial Park Terrace Park Sanburnol Park Which park recreational amenities do you and your household most often use or s (select all that apply) Trails Open lawn Open lawn Playground Ballfield (Softball, baseball) Turf athletic field (soccer, football) Picnic Shelter One	C	19-29	Õ	65+
What parks have you been to (anywhere) that you really enjoyed? What activities or features do they have that you really enjoy? Which park in Spring Lake Park do you visit/use most often? Able Park Triangle Memorial Park Terrace Park Sanburnol Park Which park recreational amenities do you and your household most often use or s (select all that apply) Trails Open lawn Open lawn Playground Ballfield (Softball, baseball) Turf athletic field (soccer, football) Picnic Shelter One	_			
Which park in Spring Lake Park do you visit/use most often? Able Park Triangle Memorial Park Sanburnol Park Which park recreational amenities do you and your household most often use or s (select all that apply) Trails Open lawn Open l	D	o you currently use parks for recreation?		
Which park in Spring Lake Park do you visit/use most often? Able Park Triangle Memorial Park Sanburnol Park Which park recreational amenities do you and your household most often use or s (select all that apply) Trails Open lawn Open l	C) Yes	0	No
Which park in Spring Lake Park do you visit/use most often? Able Park Triangle Memorial Park Sanburnol Park Which park recreational amenities do you and your household most often use or s (select all that apply) Trails Sand Volleyball Playground Playground Sand Volleyball Playground Sand Volleyball Sand Volleyball Turf athletic field (soccer, football) Picnic Shelter Which park in Spring Lake Park do you visit/use most often? Sand voltes park Sand Volleyball Community Gardens Fishing Community Gardens	v	/hat parks have you been to (anywhere) that you	really en	ojoyed?
O Able Park O Triangle Memorial Park O Samburnol Park O Samburnol Park O Westwood Park Which park recreational amenities do you and your household most often use or s (select all that apply) O Trails O Open lawn O Playground O Playground O Ballfield (Softball, baseball) O Turf athletic field (soccer, football) O Picnic Shelter O Lakeside Lions Park O Westwood Park Westwood Park O Westwood Park Westwood Park O Westwood Park Westwood Park O Sand Volleyball Court O Sand Volleyball O Lawn Games in greensp O Fishing O Ice Skating / Hockey	W	/hat activities or features do they have that you r	really enj	oy?
O Able Park O Triangle Memorial Park O Samburnol Park O Samburnol Park O Westwood Park Which park recreational amenities do you and your household most often use or s (select all that apply) O Trails O Open lawn O Playground O Playground O Ballfield (Softball, baseball) O Turf athletic field (soccer, football) O Picnic Shelter O Lakeside Lions Park O Westwood Park Westwood Park O Westwood Park Westwood Park O Westwood Park Westwood Park O Sand Volleyball Court O Sand Volleyball O Lawn Games in greensp O Fishing O Ice Skating / Hockey	-			
Triangle Memorial Park Sanburnol Park Which park recreational amenities do you and your household most often use or s (select all that apply) Trails Open lawn Playground Ballfield (Softball, baseball) Turf athletic field (soccer, football) Picnic Shelter Terrace Park Westwood Park Westwood Park Westwood Park Sand Volleyball Lawn Games in greensp Community Gardens Fishing Ice Skating / Hockey	V		nost ofte	
Sanburnol Park Which park recreational amenities do you and your household most often use or s (select all that apply) Trails Open lawn Playground Ballfield (Softball, baseball) Turf athletic field (soccer, football) Picnic Shelter Westwood Park Westwood Park Westwood Park Sand Volley use or s (select all that apply) Balketball Court Sand Volleyball Lawn Games in greensp Community Gardens Fishing Ice Skating / Hockey	C		0	
Which park recreational amenities do you and your household most often use or s (select all that apply) Trails Open lawn Playground Playground Ballfield (Softball, baseball) Turf athletic field (soccer, football) Picnic Shelter Basketball Court Sand Volleyball Lawn Games in greensp Community Gardens Fishing Community Gardens	C	Triangle Memorial Park	О	Terrace Park
Select all that apply O Trails	C	Sanburnol Park	0	Westwood Park
O Open lawn O Sand Volleyball O Playground O Lawn Games in greensp O Ballfield (Softball, baseball) O Community Gardens O Turf athletic field (soccer, football) O Fishing O Picnic Shelter O Ice Skating / Hockey			ur housel	hold most often use or seek out
O Playground O Lawn Games in greensp O Ballfield (Softball, baseball) O Community Gardens O Turf athletic field (soccer, football) O Fishing O Picnic Shelter O Ice Skating / Hockey	C	Trails	0	Basketball Court
O Ballfield (Softball, baseball) O Community Gardens O Turf athletic field (soccer, football) O Fishing O Picnic Shelter O Ice Skating / Hockey	C	Open lawn	0	Sand Volleyball
O Turf athletic field (soccer, football) O Picnic Shelter O Ice Skating / Hockey	C	Playground	0	Lawn Games in greenspace
O Picnic Shelter O Ice Skating / Hockey	C	Ballfield (Softball, baseball)	0	Community Gardens
0	C	Turf athletic field (soccer, football)	0	Fishing
O Tennis / Pickleball Court O Skate park	C	Picnic Shelter	0	Ice Skating / Hockey
O state pain	C	Tennis / Pickleball Court	0	Skate park
O Canoe / Kayak (Lakeside Lions Park) O N/A	C	Canoe / Kayak (Lakeside Lions Park)	0	N/A

Summary of Engagement

- Most responders use Parks on a regular basis
- Use parks for trails, playgrounds, picnic shelters, fields / courts / rinks, open lawn / lawn games,
 Canoe / kayak and fishing.
- Survey responders rank City parks highly.
- Responders support the following initiatives:
 - Update park buildings at Able Park
 - Add a park building at Sanburnol Park
 - Improve Playgrounds throughout City
 - Improve shelters and amenities throughout City
 - Splash pad addition within the City
 - Enhance Community gardens




Other Comments

- Accessibility Improvements
- Swimming / Beach area back at Lakeside Lions Park
- Interest in a dog park
- Space for community events such as concerts
- Holiday Lights at Triangle Park
- Concerned over costs / tax implications for improvements
- Playground surfacing other than woodchip



Current Recreational Trends



Recreational Trends

- Trails
- Dog Parks
- Pickleball
- Gaga Ball
- Bocce Ball and Lawn Games
- Challenge Courses (Ninja Warrior)
- Bankshot (basketball)
- Nature Play Areas
- Splash Pads
- Paved Trails & Trail Loops
- Mobile Bike and Scooter Rentals
 (companies such as Byrd, Nice Rice) docked
 & dock-less
- Raised Planting Beds for Accessibility and Senior Citizens / Community Gardens
- Community installed playgrounds

- Public Art
- Use of drones in park spaces
- Skate parks
- Passive Recreation within Natural Areas and interest in pollinator gardens
- Disc golf



Recreational Programming Trends

- Active Living & Outdoor Fitness (Yoga) Classes
- Mommy Fitness-exercise and fitness classes for pregnancy
- Joint Programming with Seniors and Teens
- Increased partnering with both non-profit and forprofit organizations
- Program sponsorships
- E-Sports combined with physical activity challenges
- Life Sports (individual sports one can participate in throughout their life, for example, kayaking, biking, swimming)
- Combining recreation with environmental education
- Generational Programming joint Programming with Seniors and Teens

- Program partners with local businesses (e.g. 5K race) or non-profit and charity organizations
- Program sponsorships by local businesses




Barriers to Participation in Recreation

- Lack of leisure time
- Programs are not offered at convenient times for working parents / families
- Multitude of leisure opportunities for leisure competing with parks and trails recreation
- Lack of transportation or parks aren't easily accessible to participants (safe sidewalk routes)
- Concerns about safety in the parks
- Cost of entry (fees) and costs for specialized equipment (ex: mountain bikes, camping gear)

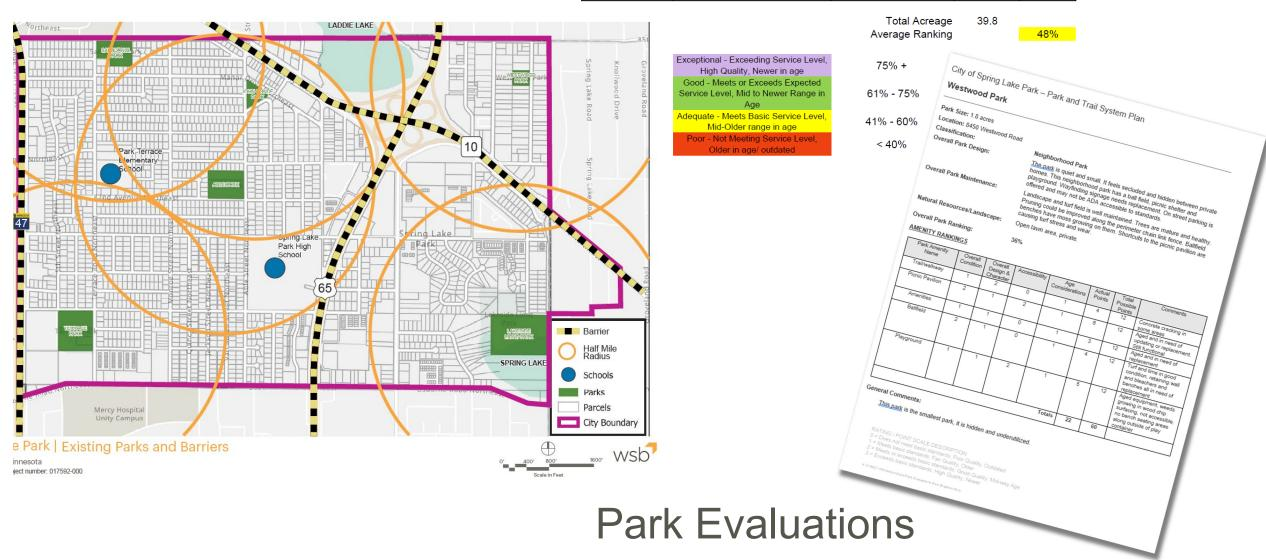
- Lack of awareness of programs, parks, trails available for public use
- Language barriers

*Source: Greater Minnesota Regional Parks and Trails Strategic Plan

Data Collection & Evaluations



Number	Park Name	Classification	Acreage	Ranking
1	Able Park	Neighborhood Park	6.7	51%
2	Lakeside Lions Park	Neighborhood Park	11.8	50%
3	Sanburnol Park	Neighborhood Park	7.0	50%
4	Terrace Park	Neighborhood Park	10.0	36%
5	Triangle Memorial Park	Neighborhood Park	2.5	64%
6	Westwood Park	Neighborhood Park	1.8	36%



Individual Park Assessments

Each Park site / park amenity was evaluated with the following point scale:

RATING / POINT SCALE DESCRIPTION

0 = Does not meet basic standards; Poor Quality;Outdated

1 = Meets basic standards; Fair Quality; Older

2 = Meets or exceeds basic standards; Good Quality; Mid-way Age

3 = Exceeds basic standards; High Quality; Newer

Common issues / deficiencies:

- ADA Accessibility
- Age / condition
- Well maintained, but at end of life cycle.



Able Park

Issues:

- ADA Accessibility
- Age of elements (playgrounds, shelter)
- Hockey Boards
- Court Paving



Lakeside Lions

Issues:

- ADA Accessibility / connections
- Beach Area
- Trail Paving in some areas



Sanburnol Park

Issues:

- ADA Accessibility / connections to benches / tables
- Trail Paving in some areas
- Age of amenities



Terrace Park

Issues:

- ADA Accessibility / connections esp. to parking
- Court paving
- Field drainage



Triangle Memorial Park

Issues:

- Bridge decking / railing showing wear
- Erosion along trail
- Accessibility to amenities



Westwood Park

Issues:

- ADA Accessibility / connections
- Field viewing area / bleachers



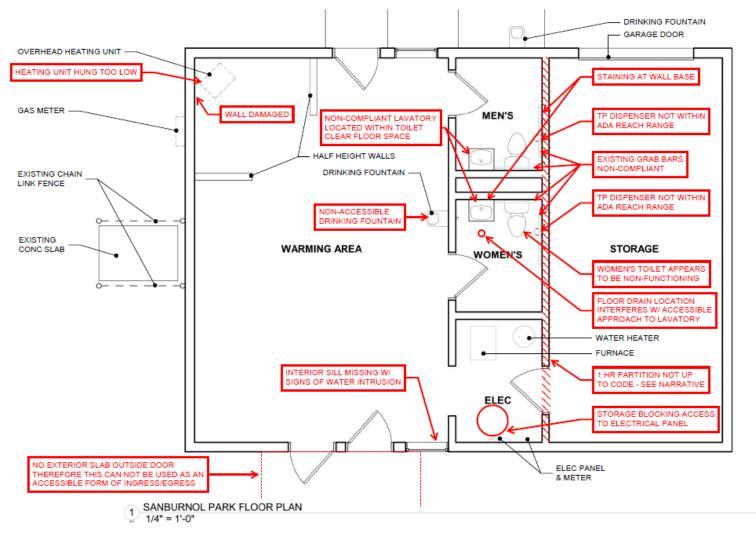
Building Assessment - Sanburnol

Issues:

- Damaged Siding and window frames
- Loose rubber flooring
- Wall fire rating in storage room
- ADA Compliance (grab bars, paper towels, etc.)

Recommendations:

- Deferred Maintenance
- Deferred Maintenance + Accessibility
 Upgrades
- Replace Structure



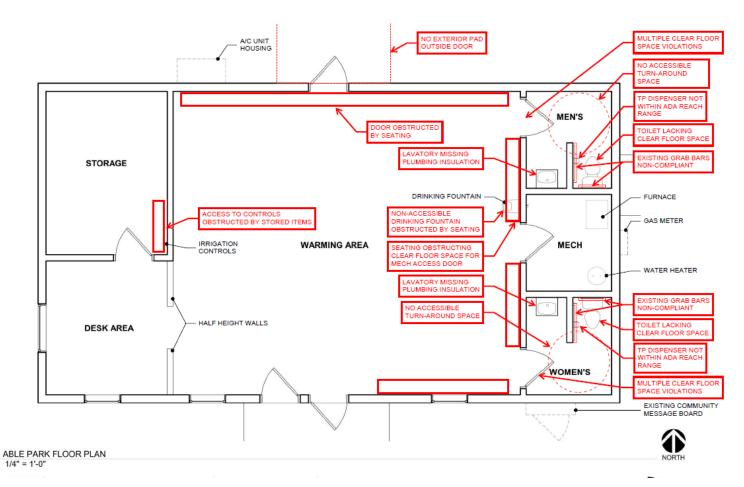
Building Assessment - Able

Issues:

- Damaged siding, windows and doors
- Loose rubber flooring
- ADA Compliance (drinking fountain, clear floor space)

Recommendations:

- Deferred Maintenance
- Deferred Maintenance +
 Accessibility Upgrades
- Replace Structure



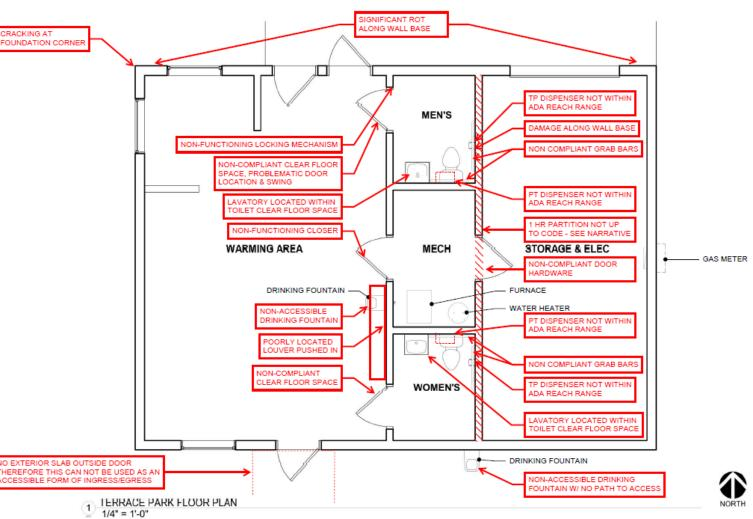
Building Assessment - Terrace

Issues:


- Damaged Siding and window frames
- Loose rubber flooring
- Non-functioning hardware
- ADA Compliance (grab bars, paper towels, etc.)

Recommendations:

- Deferred Maintenance
- Deferred Maintenance + Accessibility Upgrades
- Replace Structure

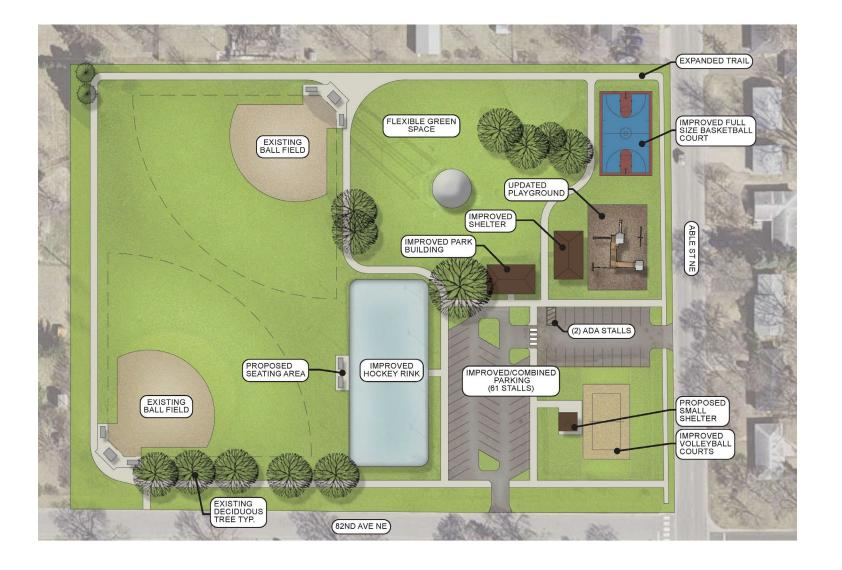


Recommendations



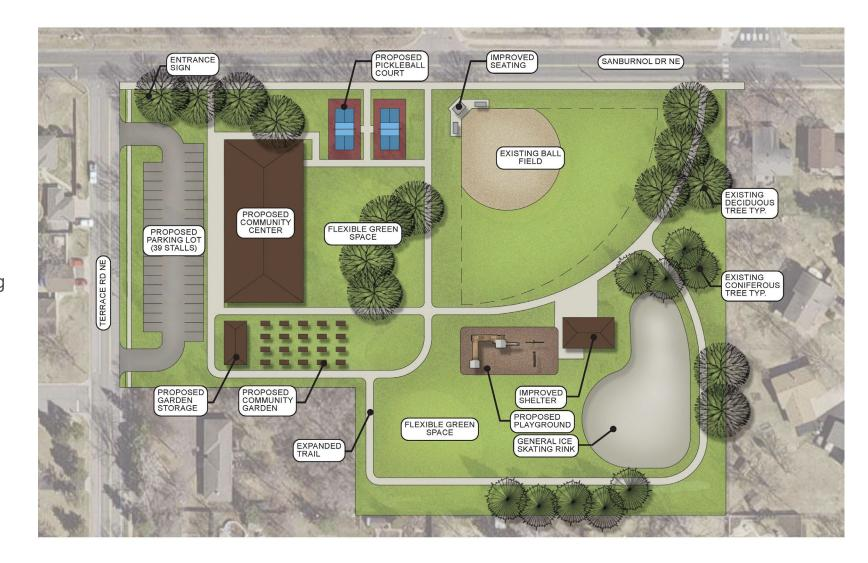
Able Park

- Expanded Trail (completed "loop")
- Connect Parking Lots
- Upgraded Playground
- Upgraded Shelter
- Basketball Court Improvements
- Park Building Improvements



Sanburnol Park

- Removal of 1 Ballfield
- Add Pickleball Courts
- Upgrade Playground facilities
- Enhanced Community Gardens
- Expanded parking Lot
- Future Community Center Building



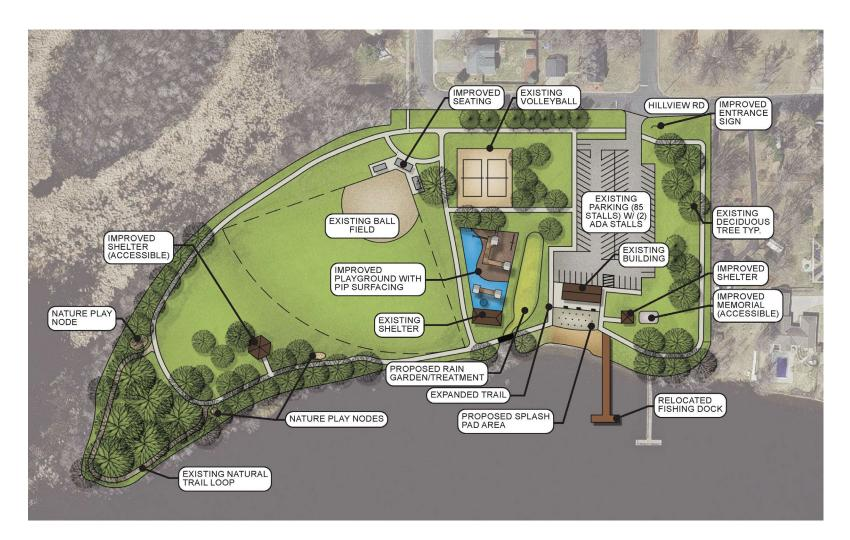
Terrace Park

- Field Drainage Improvements
- Add Flexible Greenspace
- Relocated and Upgraded Playground
- Improve Existing Building
- Refurbish Tennis and Basketball Courts
- 2 Improved Shelters



Lakeside Lions Park

- Add Splash Pad Facility
- Upgrade Playground with Poured in Place Rubberized Surfacing
- Maintain Existing Shelters
- Add Nature Play Nodes (3)
- Move Fishing Dock to be More Visible / Accessible
- Upgrade Existing Memorial Area



Triangle Park

- Improve Trail Connections and Add Crosswalks
- Improve ADA Accessibility to Shelter and Amenities
- Restore Pond Edge Condition to
 Separate Wildlife from Park Users




Westwood Park

- Add Trail Loop Around Park
- Shift Ballfield to Allow for Trail Loop
- Upgrade Shelter Facility
- Upgrade Playground Facility
- Add Exercise Station / Nodes around Trail Loop
- Improve ADA Accessibility



Implementation Priorities and Estimates





Park Improvements

- Improve quality, safety & accessibility
- Expand Trails and Connections
- Improve and/or redevelop neighborhood park buildings
- Redevelop / Improve: Playgrounds and Picnic shelters and other amenities



Added Recreation

- Pickleball (Sanburnol)
- Splash pad (Lakeside Lions)
- Exercise Nodes (Westwood)

Able Park

- Expanded trail (completed "loop")
- Connect parking lots
- Upgraded playground
- Upgraded shelter
- Basketball Court improvements
- Park building Improvements

Able Park - Estimate of Probable Costs for Improvements			
Description	Estimated Cost Low	Estimated Cost High	
General Earthwork, Removals, Mobilization	\$100,000.00	\$120,000.00	
Building Improvements	\$345,000.00	\$414,000.00	
Building Replacement - ADD	\$423,000.00	\$507,600.00	
Small Shelter	\$50,000.00	\$60,000.00	
Medium Shelter	\$75,000.00	\$90,000.00	
Plaza / Gethering Area	\$35,000.00	\$42,000.00	
Ballfield Bleachers	\$20,000.00	\$24,000.00	
Ballfield Improvements	\$50,000.00	\$60,000.00	
Basketball Court	\$75,000.00	\$90,000.00	
New trails - 8-10' width	\$220,000.00	\$264,000.00	
Parking Lot Improvements	\$25,000.00	\$30,000.00	
Trail Accessibility improvements	\$10,000.00	\$12,000.00	
Park Amenities (Benches, Tables, Etc.)	\$12,500.00	\$15,000.00	
Playground	\$175,000.00	\$210,000.00	
Landscape Plantings / Trees	\$12,000.00	\$14,400.00	
Seeding / Restoration	\$10,000.00	\$12,000.00	
Park Signage Improvements	\$10,000.00	\$12,000.00	
Subtotal	\$1,647,500.00	\$1,977,000.00	
20% Design, Engineering, Architecture, Permitting Fees	\$329,500.00	\$395,400.00	
20% Construction Contingency	\$329,500.00	\$395,400.00	
Total Estimated Cost	\$2,306,500.00	\$2,767,800.00	

Sanburnol Park

- Removal of 1 ballfield
- Add Pickleball Courts
- Upgrade Playground facilities
- Enhanced community gardens
- Expanded parking lot
- Future Community Center Building

Sanburnol Park - Estimate of Probable Costs for Improvements				
Description	Estimated Cost Low	Estimated Cost High		
General Earthwork, Removals, Mobilization	\$150,000.00	\$180,000.00		
Parking Lot	\$175,000.00	\$210,000.00		
Building Improvements	\$250,000.00	\$300,000.00		
Building Replacement - ADD	\$282,000.00	\$338,400.00		
Pickleball Courts	\$200,000.00	\$240,000.00		
Ballfield Bleachers	\$10,000.00	\$12,000.00		
New trails - 8-10' width	\$200,000.00	\$240,000.00		
Park Amenities (Benches, Tables, Etc.)	\$25,000.00	\$30,000.00		
Playground	\$125,000.00	\$150,000.00		
Community Gardens	\$50,000.00	\$60,000.00		
Landscape Plantings / Trees	\$10,000.00	\$12,000.00		
Seeding / Restoration	\$10,000.00	\$12,000.00		
Park Signage Improvements	\$10,000.00	\$12,000.00		
Subtotal	\$1,497,000.00	\$1,796,400.00		
20% Design, Engineering, Architecture, Permitting Fees	\$299,400.00	\$359,280.00		
20% Construction Contingency	\$299,400.00	\$359,280.00		
Total Estimated Cost	\$2,095,800.00	\$2,514,960.00		
Community Center Building (4,200 SF)	\$2,100,000.00	\$2,520,000.00		
20% Design, Engineering, Architecture, Permitting Fees	\$420,000.00	\$504,000.00		
20% Construction Contingency	\$420,000.00	\$504,000.00		
Total Community Center Estimated Cost	\$2,940,000.00	\$3,528,000.00		

Terrace Park

- Field Drainage Improvements
- Add Flexible Greenspace
- Relocated and Upgraded Playground
- Improve Existing Building
- Refurbish Tennis and Basketball Courts
- 2 Improved Shelters

Terrace Park - Estimate of Probable Costs for Improvements			
Description	Estimated Cost Low	Estimated Cost High	
General Earthwork, Removals, Mobilization	\$100,000.00	\$120,000.00	
Parking Lot Improvements	\$25,000.00	\$30,000.00	
Building Improvments	\$250,000.00	\$300,000.00	
Building Replacement - ADD	\$282,000.00	\$338,400.00	
Medium Shelters	\$150,000.00	\$180,000.00	
Felxible Greenspace / Lawn Area	\$75,000.00	\$90,000.00	
Skate Park Equipment	\$150,000.00	\$180,000.00	
Basketball court	\$75,000.00	\$90,000.00	
Tennis Courts	\$200,000.00	\$240,000.00	
New trails - 8-10' width	\$135,000.00	\$162,000.00	
Rain Garden Improvements	\$30,000.00	\$36,000.00	
Trail Accessibility improvements	\$20,000.00	\$24,000.00	
Park Amenities (Benches, Tables, Etc.)	\$25,000.00	\$30,000.00	
Playground	\$175,000.00	\$210,000.00	
Ballfield Improvements	\$50,000.00	\$60,000.00	
Landscape Plantings / Trees	\$9,000.00	\$10,800.00	
Seeding / Restoration	\$10,000.00	\$12,000.00	
Park Signage Improvements	\$10,000.00	\$12,000.00	
Subtotal	\$1,771,000.00	\$2,125,200.00	
20% Design, Engineering, Architecture, Permitting Fees	\$354,200.00	\$425,040.00	
20% Construction Contingency	\$354,200.00	\$425,040.00	
Total Estimated Cost	\$2,479,400.00	\$2,975,280.00	

Lakeside Lions Park

- Add Splash Pad Facility
- Upgrade Playground with Poured in Place Rubberized Surfacing
- Maintain Existing Shelters
- Add Nature Play Nodes (3)
- Move Fishing Dock to be More Visible / Accessible
- Upgrade Existing Memorial Area

Lakeside Lions Park - Estimate of Probable Costs for Improvements			
Description	Estimated Cost Low	Estimated Cost High	
General Earthwork, Removals, Mobilization	\$100,000.00	\$120,000.00	
Splash Pad	\$400,000.00	\$480,000.00	
Medium Shelter	\$75,000.00	\$90,000.00	
Ballfield Bleachers	\$20,000.00	\$24,000.00	
Ballfield Improvements	\$50,000.00	\$60,000.00	
Pedestrian Bridge Improvements	\$100,000.00	\$120,000.00	
New trails - 8-10' width	\$30,000.00	\$36,000.00	
Rain Garden Improvements	\$10,000.00	\$12,000.00	
Trail Accessibility improvements	\$20,000.00	\$24,000.00	
Park Amenities (Benches, Tables, Etc.)	\$25,000.00	\$30,000.00	
Playground - Ages 5-12	\$125,000.00	\$150,000.00	
Playground - Ages 2-5	\$75,000.00	\$90,000.00	
Poured-in-place surfacing	\$175,000.00	\$210,000.00	
Memorial Improvements	\$25,000.00	\$30,000.00	
Nature Play Nodes	\$45,000.00	\$54,000.00	
Landscape Plantings / Trees	\$12,000.00	\$14,400.00	
Seeding / Restoration	\$5,000.00	\$6,000.00	
Park Signage Improvements	\$10,000.00	\$12,000.00	
Subtotal	\$1,302,000.00	\$1,562,400.00	
20% Design, Engineering, Architecture, Permitting Fees	\$260,400.00	\$312,480.00	
20% Construction Contingency	\$260,400.00	\$312,480.00	
Total Estimated Cost	\$1,822,800.00	\$2,187,360.00	

Triangle Park

- Improve Trail Connections and Add Crosswalks
- Improve ADA Accessibility to Shelter and Amenities
- Restore Pond Edge Condition to Separate Wildlife from Park Users

Triangle Memorial Park - Estimate of Probable Costs for Improvements				
Description	Estimated Cost Low	Estimated Cost High		
General Earthwork, Removals, Mobilization	\$25,000.00	\$30,000.00		
Pedestrian Bridge Improvements	\$100,000.00	\$120,000.00		
New trails - 8-10' width	\$52,000.00	\$62,400.00		
Trail Accessibility improvements	\$20,000.00	\$24,000.00		
Park Amenities (Benches, Tables, Etc.)	\$15,000.00	\$18,000.00		
Pond Edge Vegetation / Restoration	\$7,500.00	\$9,000.00		
Landscape Plantings / Trees	\$3,000.00	\$3,600.00		
Seeding / Restoration	\$5,000.00	\$6,000.00		
Park Signage Improvements	\$10,000.00	\$12,000.00		
Subtotal	\$237,500.00	\$285,000.00		
20% Design, Engineering, Architecture, Permitting Fees	\$47,500.00	\$57,000.00		
20% Construction Contingency	\$47,500.00	\$57,000.00		
Total Estimated Cost	\$332,500.00	\$399,000.00		

Westwood Park

- Add Trail Loop Around Park
- Shift Ballfield to allow for Trail Loop
- Upgrade Shelter Facility
- Upgrade Playground Facility
- Add Exercise Station / Nodes around Trail Loop
- Improve ADA Accessibility


Westwood Park - Estimate of Probable Costs for Improvements			
Description	Estimated Cost Low	Estimated Cost High	
General Earthwork, Removals, Mobilization	\$50,000.00	\$60,000.00	
Small Picnic Shelter	\$50,000.00	\$60,000.00	
New Ballfield (shifted location)	\$250,000.00	\$300,000.00	
New trails - 8-10' width	\$110,000.00	\$132,000.00	
Trail Accessibility improvements	\$10,000.00	\$12,000.00	
Park Amenities (Benches, Tables, Etc.)	\$10,000.00	\$12,000.00	
Playground	\$100,000.00	\$120,000.00	
Exercise Pods / Nodes	\$50,000.00	\$60,000.00	
Landscape Plantings / Trees	\$6,000.00	\$7,200.00	
Seeding / Restoration	\$10,000.00	\$12,000.00	
Park Signage Improvements	\$10,000.00	\$12,000.00	
Subtotal	\$656,000.00	\$787,200.00	
20% Design, Engineering, Architecture, Permitting Fees	\$131,200.00	\$157,440.00	
20% Construction Contingency	\$131,200.00	\$157,440.00	
Total Estimated Cost	\$918,400.00	\$1,102,080.00	

Estimated Totals

- Includes Replacement of Existing Buildings
- Includes 20% Design, Engineering, Fees
- Includes 20% Construction Contingency
- Community Center Costs are Separated

Total Estimate of Probable Co	sts for Improvements	
Description Total Estimate of Frobable Co.	Estimated Cost Low	Estimated Cost High
Able Park	\$1,647,500.00	
Terrace Park	\$1,771,000.00	21 1/2 2
Sanburnol Park	\$1,497,000.00	\$1,796,400.00
Triangle Park	\$237,500.00	\$285,000.00
Westwood Park	\$656,000.00	\$787,200.00
Lakeside Lions Park	\$1,302,000.00	\$1,562,400.00
Subtotal	\$7,111,000.00	\$8,533,200.00
20% Design, Engineering, Architecture, Permitting Fees	\$1,422,200.00	\$1,706,640.00
20% Construction Contingency	\$1,422,200.00	\$1,706,640.00
Total Estimated Cost	\$9,955,400.00	\$11,946,480.00
	-	-
Community Center Building (4,200 SF)	\$2,100,000.00	\$2,520,000.00
20% Design, Engineering, Architecture, Permitting Fees	\$420,000.00	\$504,000.00
20% Construction Contingency	\$420,000.00	\$504,000.00
Total Community Center Estimated Cost	\$2,940,000.00	\$3,528,000.00

Next Steps



Moving Forward...

- Confirm Proposed Concepts
- Confirm Alignment on Priorities
- Identify Phasing / Funding Strategies
- Prepare final Document for Council Approval



THANK YOU



